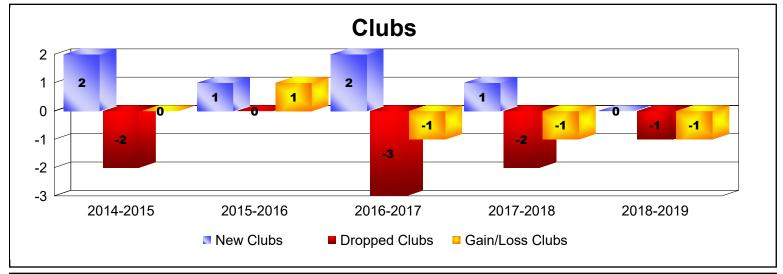
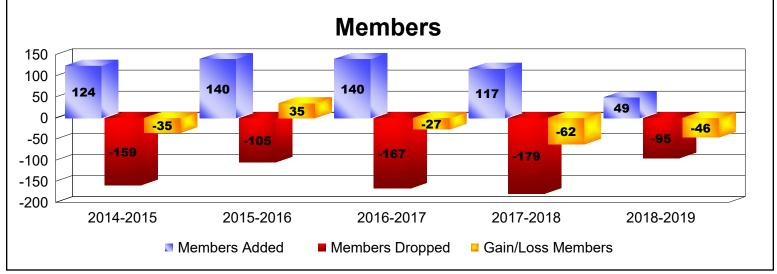
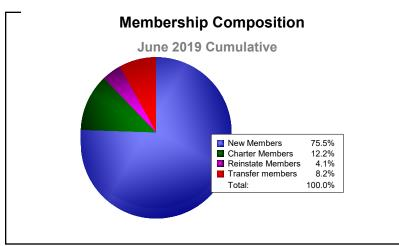
District 4 L1

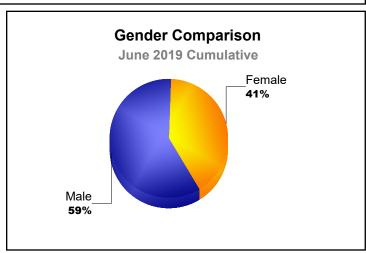
As of June 2019 Cumulative

Year	New Clubs	Dropped Clubs	Gain/ Loss Clubs	New Members	Charter Members	Reinstate Members	Transfer Members	Total Member Added	Total Members Dropped	Gain/ Loss Members
2014-2015	2	-2	0	66	48	7	3	124	-159	-35
2015-2016	1	0	1	98	33	5	4	140	-105	35
2016-2017	2	-3	-1	66	71	2	1	140	-167	-27
2017-2018	1	-2	-1	79	22	2	14	117	-179	-62
2018-2019	0	-1	-1	37	6	2	4	49	-95	-46
Average	1	-2	0	69	36	4	5	114	-141	-27









MBR0065 Page 1 of 1 10/23/2019 1:29:22PM